



AROMA SENSE

DIFFUSER OIL & OIL DIFFUSERS

Congratulations on your purchase of the Aroma Sense Miranda or Excelsior essential oil diffuser. Please read all the instructions carefully before using your diffuser.

IMPORTANT WARNINGS AND SAFETY INFORMATION. READ COMPLETELY BEFORE USING

Oils are flammable. Do not expose oils to flame.

Do not ingest oil or use for aromatherapy. Handle oils carefully. Do not get in eyes or prolonged exposure to skin.

Do not disassemble the unit. There are no user serviceable parts. Unit should be disposed of when unit reaches the end of its useful life.

Do not expose to or use near water.

Do not use if cord has been frayed or damaged. Use only cords provided with the unit.

Do not overload power supplies or outlets.

Do not move the unit when containing oil or operating.

Do not use fragrant oils if allergic to essential oils, perfumes or other scents or suffer from asthmatic conditions.


Diffuser oils are highly concentrated solutions. Set your diffuser to the lowest setting and move up from there. Your sense of smell becomes accustomed to a scent after time. Before adjusting scent intensity upward, leave the room for 5-10 minutes and return. Setting your levels too high for the room size could cause headaches. In such a case, seek fresh air and lower your settings.

Oils may damage finished wood and plastic surfaces.

Clean your diffuser each time you replace the oil or at least every 30 days. Follow the cleaning instructions below.

Use only approved oils.

Miranda Diffuser Instructions:

| | |
|--|--|
|  <p>a, extended press 5 seconds to switch off machine</p> <p>b,press for 1 second to switch on</p> <p>c, quick press three times to restore original setting of machine</p> |  |
| <p>1,connect to power supply</p> <p>2,put the magnet key against unlock area</p> <p>3,pull out atomizer head with bottle from top of machine</p> | <p>4, remove bottle by rotating counterclockwise, and fill in fragrance oil .then tighten it by clockwise rotation ,put atomizing head back to machine, it locks up automatically.</p> |

User Manual

1. Scan the QR code of the cover or search the "Scent Master" app in the app store to download and install.

2. Open the app homepage interface, click [Stand Alone Mode] (as shown in Figure 1)

3. Click the search device to pop up the password input dialog box and enter the initial password 9999 (as shown in Figure 2)

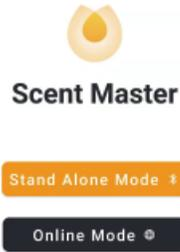


Figure 1

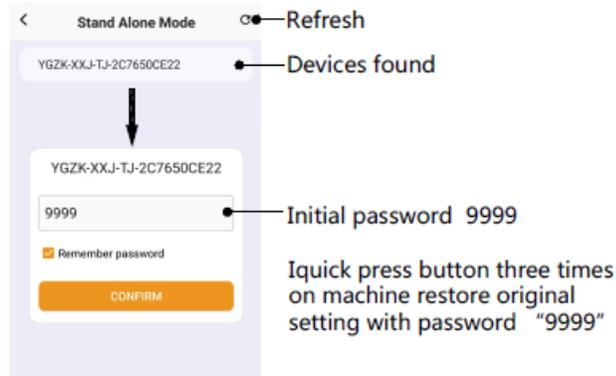
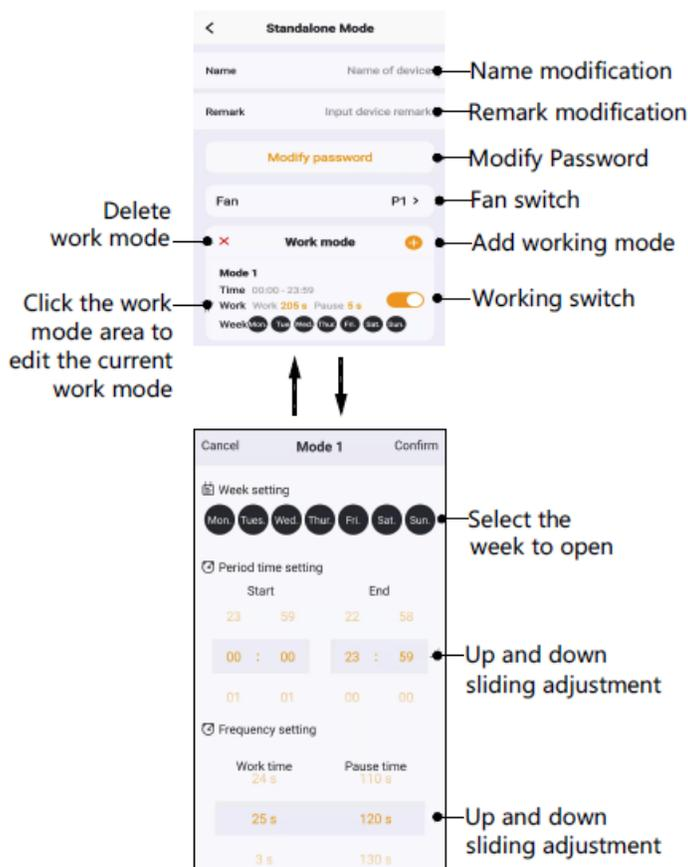


Figure 2

4. Working settings



Cleaning the Diffuser:

Every time that you change/add oil or every month, empty your diffuser of all oil, fill you bottle about 1/3 with 95% isopropyl rubbing alcohol and run your diffuser for 15 minutes continuously. After cleaning, empty and dispose of the used rubbing alcohol and refill your unit as normal.

Warranty

DOMAGRON will warrant your diffuser free from any defects for a period of 90 days from purchase. During the warranty period, we will repair or replace your unit.

The following will void any warranty coverage:

- Improper use
- Lack of proper maintenance and cleaning
- Use of unapproved oils

To claim warranty service, contact DOMAGRON for return instructions. Shipping costs are not covered under warranty. No registration is necessary unless purchase from another retailer other than DOMAGRON directly.